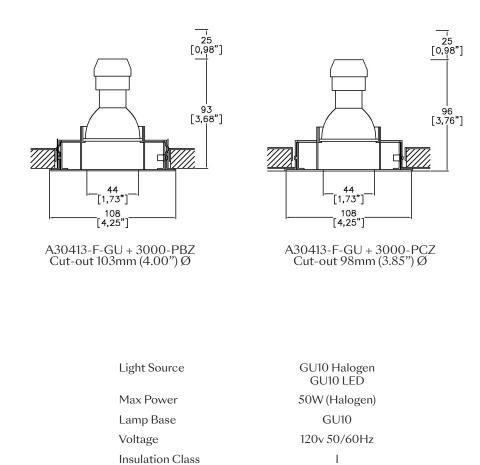
lucent

ProSpex Pinhole4.25 Fixed



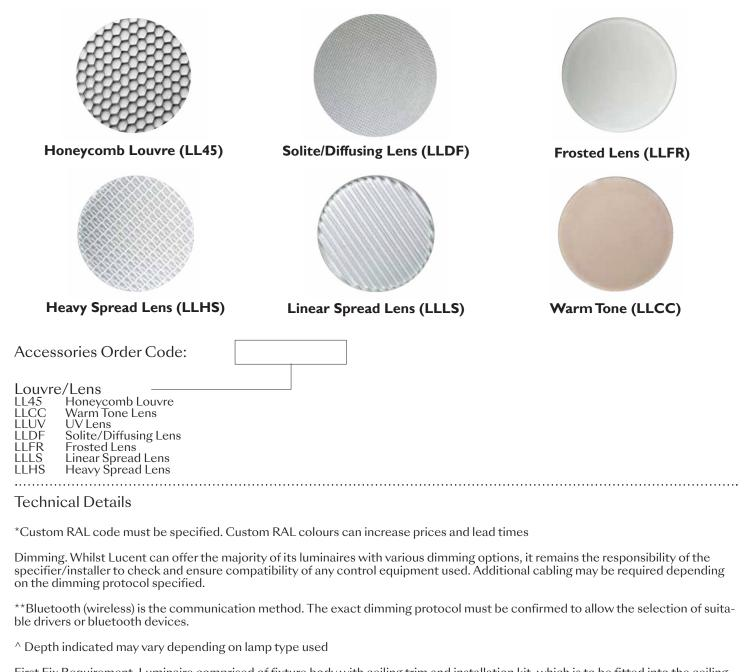
108mm (4.25") overall diameter. Available with standard trim kit or plaster-in kit for flush appearance. Family of matching products also available. Required depth height + 25mm^



lucent_®

Project Ref:_		Location Ref:			
Fixture Ord	der Code: A30413-F-GU –				
Fixture - A30413-F-GU	Pinhole4.25 Fixed with GU10				
Finish - WH BK RAL	White (RAL 9010) Black (RAL 9005) Custom RAL Colour*				
Ceiling Thick ¹² 58 75 C	ness 1/2" 5/8" 3/4" Custom				
Location XX DP WT	Standard Location Damp Wet				
Installation	Order Code:				
Installation 3000-PBZ 3000-PCZ	Trim kit for trimmed appearance Mud-kit for seamless flush appearance				

lucent®



First Fix Requirement. Luminaire comprised of fixture body with ceiling trim and installation kit, which is to be fitted into the ceiling once finished. Ensure correct alignment of the installation kit before final assembly (see luminaire instllation instructions for details)

IP Rating. Tested from underside of the ceiling

It is the policy of Lucent Lighting to continually review and improve its products and therefore reserve the right to change any details of product or withdraw specifications without prior notice.

Luminaires designed to comply with EN60598 and all other standards.

This specification sheet supersededs all previous versions.

All intellectual property rights pertaining to the product described above and to this document are owned by or licensed to Lucent Lighting Ltd.

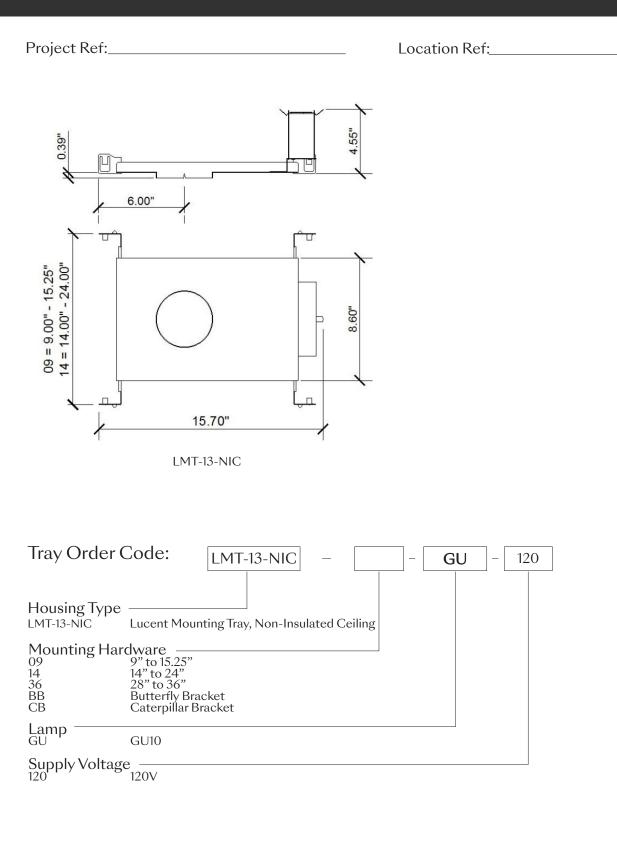
We reserve the right to take whatever action is necessary to protect those intellectual property rights.

Please notify Lucent Lighting Ltd of any inaccuracies immediately. E&OE



Copyright © 2015 Lucent Lighting Inc.

Issued: 02/19



Н

lucent

Project Ref:______Location Ref:__

LH-6.75

Housing Dimensions					
Н	L	L1	L2	W	W1
6.75"	11.75"	14.95"	15.35"	8.75"	14" to 24"

Tray Order (Code:	LH-6.75] - [NIC –] – GU	- 120
Housing Type	Lucent Housin	ng 6.75"				
Housing Type NIC	Non-Insulated	Ceiling				
Mounting Har 09 14 36 BB CB	dware 9" to 15.25" 14" to 24" 28" to 36" Butterfly Brac Caterpillar Brac	ket acket				
Lamp GU	GU10					
Supply Voltage	e 120V				 	

WI

$Copyright @ 2015 \ Lucent \ Lighting \ Inc.$

Н

Project Ref:______ Location Ref:_

LH-8.50

Housing Dimensions					
Н	L	L1	L2	W	W1
8.50"	15.75"	18.95"	19.30"	12.00"	14" to 24"

Tray Order (Code: LH-8.50 – GU – 120				
Housing Type	Lucent Housing 8.50"				
Housing Type NIC IC AT	Non-Insulated Ceiling Insulated Ceiling Airtight Ceiling, CCEA				
Mounting Har 09 14 36 BB CB	dware 9" to 15.25" 14" to 24" 28" to 36" Butterfly Bracket Caterpillar Bracket				
Lamp GU	GU10				
Supply Voltag	e				

WI

Supply Voltage — 120 120V

 $Copyright @ 2015 \ Lucent \ Lighting \ Inc.$