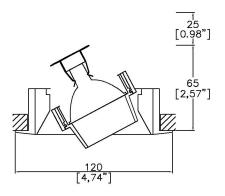
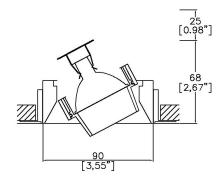
ProSpex Axis Mini2



120mm (4.74") overall trim diameter. 90mm (3.55") overall trimless diameter. Available with standard trim kit or plaster-in kit for flush appearance. Family of matching products also available. Required depth height + 25mm^



A200/2-MR-TR Cut-out 4.29" (109mm) Ø



A200/2-MR-TL Cut-out 4.17" (106mm) Ø

Max Power (Halogen)	20-50W
Max Power (LED)	8-12W
Voltage	12v
Insulation Class**	1



Project Ref:______ Location Ref:_____

Fixture Ord	er Code: A200/2-MR – – – – – –
Fixture – A200/2-MR	Axis3.5 GEN2 with MR16
Installation – TR TL	Flange Trimless
Finish – WH BK RAL	White Black Custom RAL Colour*
Ceiling Thicks 12 58 75 C	ness 1/2" 5/8" 3/4" Custom



Copyright © 2015 Lucent Lighting Inc.

Issued: 03/19











Frosted Lens





Heavy Spread Lens

Linear Spread Lens

Accessories Order Code:

Louvre/Lens

Honeycomb Louvre Warm Tone Lens LL45 LLCC LLUV **UV** Lens Diffusing Lens Frosted Lens Linear Spread Lens

Heavy Spread Lens

Technical Details

*Custom RAL code must be specified. Custom RAL colours can increase prices and lead times

Dimming. Whilst Lucent can offer the majority of its luminaires with various dimming options, it remains the responsibility of the specifier/installer to check and ensure compatibility of any control equipment used. Additional cabling may be required depending on the dimming protocol specified.

- **Transformer installed with housing/tray, makes the installation classl. For UL2068, Insulation class II can be offered with transformers mounted remotely. Please consult factory for more information.
- ^ Depth indicated may vary depending on lamp type used

First Fix Requirement. Luminaire comprised of fixture body with ceiling trim and installation kit, which is to be fitted into the ceiling once finished. Ensure correct alignment of the installation kit before final assembly (see luminaire instllation instructions for details)

IP Rating. Tested from underside of the ceiling

It is the policy of Lucent Lighting to continually review and improve its products and therefore reserve the right to change any details of product or withdraw specifications without prior notice.

Luminaires designed to comply with EN60598 and all other standards.

This specification sheet supersededs all previous versions.

All intellectual property rights pertaining to the product described above and to this document are owned by or licensed to Lucent Lighting Ltd.

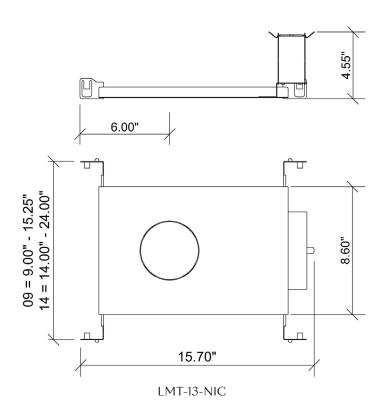
We reserve the right to take whatever action is necessary to protect those intellectual property rights.

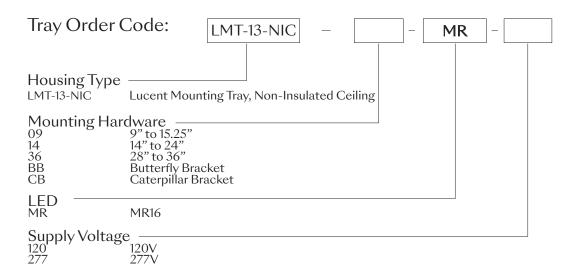
Please notify Lucent Lighting Ltd of any inaccuracies immediately. E&OE



Project Ref:_____

Location Ref:_____



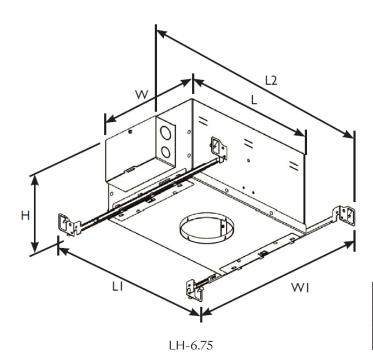


Issued: 12/19



Project Ref:_____

Location Ref:



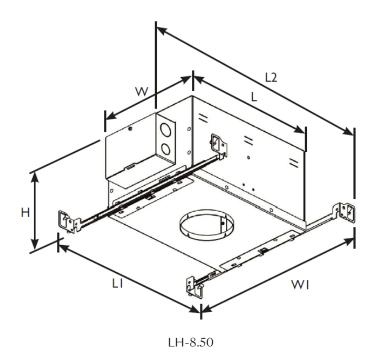
Housing Dimensions					
Н	L	L1	L2	W	W1
6.75"	11.75"	14.95"	15.35"	8.75"	14" to 24"

Issued: 12/19

Tray Order C	Code: LH-6.75 - NIC - MR -
Housing Type LH-6.75 Housing Type	Lucent Housing 6.75"
Housing Type NIC	Non-Insulated Ceiling
Mounting Hard 09 14 36 BB CB	lware
Lamp———— MR	MR16
Supply Voltage	120V



Project Ref:______ Location Ref:_____



Housing Dimensions					
Н	L	L1	L2	W	W1
8.50"	15.75"	18.95"	19.30"	12.00"	14" to 24"

Tray Order Code:

LH-8.50

Housing Type
LH-8.50

Lucent Housing 8.50"

Housing Type
NIC
Insulated Ceiling
IC
Airtight Ceiling, CCEA

Mounting Hardware
09
9" to 15.25"
14
14" to 24"
36
28" to 36"
BB Butterfly Bracket
CB Caterpillar Bracket

Lamp
MR
MR16

Supply Voltage
120
277
277V

Issued: 12/19