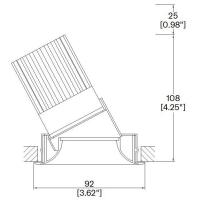
lucent

ProSpex Flare90 Accent

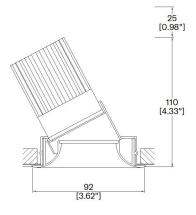


ТМ65.2	11kgCO2e	
TM66	2.3 CEAM	

92mm (3.62") overall diameter. 360° rotation. Up to 30° tilt. Available with standard trim kit or plaster-in kit for flush appearance. Family of matching products also available. Required depth height + 25mm^



933-FL-LED + 9000-PBZ Cut-out 83mm Ø Trim kit



933-FL-LED + 9000-PCZ Cut-out 83mm Ø Seamless flush appearance

LED Source	LED51/U	LED51/U	LED51/U
CCT	3000K	3000K	3000K
Drive Current	350mA	350mA	350mA
Power inc Driver	13.6W	13.6W	13.6W
Beam Angle	12°	24°	38°
Delivered Lumens	782	768	911
Delivered Intensisty cd	10454	4053	2271
Efficacy Im/w	58	57	67
Forward Volt	33V	33V	33V
CRI	≥98 CRI	≥98 CRI	≥98 CRI


Apply these factors to 3000K for lumen output of other CCTs: 2700K x 0.94 / 4000K x 1.03

lucent®

Project Ref:				Location Ref:			
Fixture Ord	ler Code:	933-FL-LED	_				
Fixture – 933-FL-LED	Flare90 Accer	t with LED51					
Finish [–] WH BK RAL* ABR1 ABZ1 PCH1 PNK1 PBR1	White RAL 90 Black RAL 900 Custom RAL 0 Antique Brass Antique Bronz Polished Chro Polished Nicka Polished Brass)5 Colour* e me el					
IP Rating – 44 54	IP44 IP54						
Installation Installation 9000-PBZ 9000-PCZ	Trim	le: kit for trimmed appe er-kit for seamless flu	arance ush appeara	nce	K	3	
LED Order	Code:	LED51/U	-	– [
LED – LED51/U	LED50 ONE U	JLTRA					
CCT - 27 30 40***	98 CRI 2700K 98 CRI 3000k 98 CRI 4000k	***					
Beam - 12 24 38 55 ***contact Luce	12° 24° 38° 55°	N/					
		.y 					
Driver Opti Protocol - S A P D B	Non-Dim Analogue (0-10 Phase DALI Bluetooth**]] Dv)		Emergency Emergency – ED ES	-	r Emergency r DALI Self Test r Self Test	

lucent

Finish selection



lucent

Technical Details

*Custom RAL code must be specified. Custom RAL colours can increase prices and lead times

Dimming. Whilst Lucent can offer the majority of its luminaires with various dimming options, it remains the responsibility of the specifier/installer to check and ensure compatibility of any control equipment used. Additional cabling may be required depending on the dimming protocol specified.

**Bluetooth (wireless) is the communication method. The exact dimming protocol must be confirmed to allow the selection of suitable drivers or bluetooth devices.

^ Depth indicated is the minimum recess depth for the luminaire with a remote mounted LED driver. Installing a driver through either the luminaire cut-out or installation kit may require additional recess depth, please refer to the relevant luminaire installation instructions for further details.Data correct at time of publishing

First Fix Requirement. Luminaire comprised of fixture body with ceiling trim and installation kit, which is to be fitted into the ceiling once finished. Ensure correct alignment of the installation kit before final assembly (see luminaire instllation instructions for details)

IP Rating. Tested from underside of the ceiling

Note that the picture of the finishes provided is for illustrative purposes only. The finishes may vary in colour, texture and appearance. Contact Lucent lighting Ltd for more information.

It is the policy of Lucent Lighting to continually review and improve its products and therefore reserve the right to change any details of product or withdraw specifications without prior notice.

Luminaires designed to comply with EN60598 and all other standards.

This specification sheet supersededs all previous versions.

All intellectual property rights pertaining to the product described above and to this document are owned by or licensed to Lucent Lighting Ltd.

We reserve the right to take whatever action is necessary to protect those intellectual property rights.