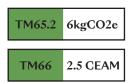
### lucent

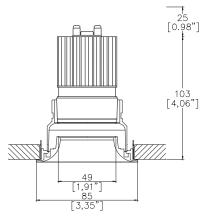


### Mix85 Flare Fixed Trim






#### Ø85mm (3.35") overall trim. Ø49mm (1.91") aperture. Available with standard trim kit or 3 flush trim options, depending on ceiling type and finish. Family of matching products also available.



Mix85 Flare with Trim Kit TR1 <sup>(1)</sup> Cut-out Ø80mm. Required depth height+25mm.

LED Source	LED51/Q-HE	LED51/Q-HE	LED51/Q-HE	LED51/Q-HE	
CCT	3000K	3000K	3000K	3000K	11
Drive Current	200mA	200mA	200mA	200mA	≥75 Dwellings Compliant
Power inc Driver	8.0W	8.0W	8.0W	8.0W	
Beam Angle	NF (16°)	MF (21°)	FL(35°)	WFL (51°)	
Delivered Lumens	910	1004	992	864	
Delivered Intensisty cd	7000	5709	2848	1312	≥95 General Compliant
Delivered Lumens per circuit watt	114	125	124	108	
Forward Volt	33V	33V	33V	33V	2
CRI	≥90 CRI	≥90 CRI	≥90 CRI	≥90 CRI	≥80 Display Compliant

Apply these factors to 3000K for lumen output of other CCTs:  $2700K \times 0.98 / 4000K \times 1.02$ .



## lucent

Project Ref:	

Location Ref:\_

### Please only complete one of the following code builders

Non Fire F	Rated Code	e Builder
------------	------------	-----------

Fixture Ord	er Code: MX85000-FL –
Fixture MX85000-FL	Mix85 Flare Fixed for LED
Installation <sup>(1)</sup> TR1 TR2 <sup>(2)</sup>	Trim for Existing Ceilings 5-15mm total thickness Trim for Existing Ceilings 15-28mm total thickness
Finish WH02 BK02 RAL* ABR1 ABZ1 PCH1 PNK1 PBR1	White RAL 9010 Black RAL 9005 Custom RAL Colour* Antique Brass Antique Bronze Polished Chrome Polished Nickel Polished Brass
IP Rating 54 65	IP54 IP65
Rating 0	No Fire Rating
Fire Rated C	Code Builder
Fixture Ord	er Code: MX85000-FL – TR2 – – – FR
Fixture MX85000-FL	Mix85 Flare Fixed for LED
Installation $^{(1)}$ TR2 $^{(2)}$	Trim for Existing Ceilings 15-28mm total thickness
Finish WH02 BK02 RAL* ABR1 ABZ1 PCH1 PNK1 PBR1	White RAL 9010 Black RAL 9005 Custom RAL Colour* Antique Brass Antique Bronze Polished Chrome Polished Nickel Polished Brass
IP Rating 54 65	IP54 IP65
Rating FR <sup>(3)</sup>	Fire Rated

<sup>(1)</sup> For any ceiling thickness or construction type not shown please contact Lucent

<sup>(2)</sup> Adjustment may be limited in thicker ceiling constructions. Refer to installation instructions for details.

 $^{(3)}$  Tested and approved to EN 1363-1:2020 and EN 1365-2:2014 for 60 minutes fire rating.

Copyright © 2025 Lucent Lighting Ltd.

8	Interna	tional
<u>v</u>		

# lucent<sub>®</sub>

Project Ref:			I	_ocation Ref:	
LED Order (	Code:	LED51/Q-HE	-	_	
LED led <i>5</i> 1/Q-he	LED50 ONE Q	UANTUM High Effi	cacy		
CCT 27 30 40 (4)	90 CRI 2700K 90 CRI 3000K 90 CRI 4000K				
Beam NF MF FL WFL	Narrow Flood Medium Flood Flood Wide Flood				
<sup>(4)</sup> contact Lucer	nt for availability	/			
Driver Optio	ons:			Emerg	ency Options:
Protocol S A P D B	Non-Dim Analogue (0-10 Phase DALI Bluetooth**		, , , , , , , , , , , , , , , , , , ,	Emerge E ED ES	ncy Maintained 3hr Emergency Maintained 3hr DALI Self Test Maintained 3hr Self Test

## lucent

### Installation Kit




Trim Kit for Existing Ceilings

### **Finish selection**



Antique Brass





**Polished Brass** 



Polished Nickel



Polished Chrome

### Accessories



Honeycomb Louvre



Heavy Spread Lens



**Diffusing Lens** 



Linear Spread Lens



**Frosted Lens** 



#### **Technical Details**

\*Custom RAL code must be specified. Custom RAL colours can increase prices and lead times

Dimming. Whilst Lucent can offer the majority of its luminaires with various dimming options, it remains the responsibility of the specifier/installer to check and ensure compatibility of any control equipment used. Additional cabling may be required depending on the dimming protocol specified.

\*\*Bluetooth (wireless) is the communication method. The exact dimming protocol must be confirmed to allow the selection of suitable drivers or bluetooth devices.

^ Depth indicated is the minimum recess depth for the luminaire with a remote mounted LED driver. Installing a driver through either the luminaire cut-out or installation kit may require additional recess depth, please refer to the relevant luminaire installation instructions for further details.Data correct at time of publishing

First Fix Requirement. Luminaire comprised of fixture body with ceiling trim and installation kit, which is to be fitted into the ceiling once finished. Ensure correct alignment of the installation kit before final assembly (see luminaire instllation instructions for details)

IP Rating. Tested from underside of the ceiling

Note that the picture of the finishes provided is for illustrative purposes only. The finishes may vary in colour, texture and appearance. Contact Lucent lighting Ltd for more information.

It is the policy of Lucent Lighting to continually review and improve its products and therefore reserve the right to change any details of product or withdraw specifications without prior notice.

Luminaires designed to comply with EN60598 and all other standards.

This specification sheet supersededs all previous versions.

All intellectual property rights pertaining to the product described above and to this document are owned by or licensed to Lucent Lighting Ltd.

We reserve the right to take whatever action is necessary to protect those intellectual property rights.

Please notify Lucent Lighting Ltd of any inaccuracies immediately. E&OE