## lucent®



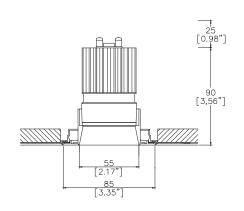
### Mix85 Duo Fixed Trimless

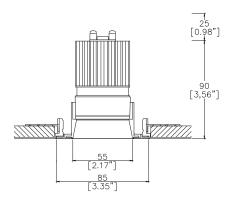
TM65.2 6kgCO2e

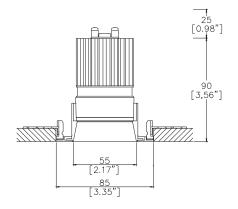
TM66 2.5 CEAM



Ø85mm (3.35") overall trim. Ø55mm (2.17") aperture. Available with standard trim kit or 3 flush trim options, depending on ceiling type and finish. Family of matching products also available.







Mix85 Duo with Trimless Kit TL1 <sup>(1)</sup> (front fitting, full skim) Cut-out Ø90mm Required depth height + 25mm. Mix85 Duo with Trimless Kit TL2 <sup>(1)</sup> (rear fitting, partial skim) Cut-out Ø90mm Required depth height + 25mm.

Mix85 Duo with Trimless Kit TL3 <sup>(1)</sup> (rear fitting, solid ceiling) Cut-out Ø86mm Required depth height + 25mm.

Issued: 07/25

LED Source	LED51/Q-HO	LED51/Q-HO	LED51/Q-HO	LED51/Q-HO
CCT	3000K	3000K	3000K	3000K
Drive Current	350mA	350mA	350mA	350mA
Power inc Driver	14W	14W	14W	14W
Beam Angle	NF (17°)	MF (25°)	FL(35°)	WFL (55°)
Delivered Lumens	1688	1747	1722	1612
Delivered Intensisty cd	12170	10090	4790	2105
Delivered Lumens per circuit watt	120	124	123	115
Forward Volt	33V	33V	33V	33V
CRI	≥90 CRI	≥90 CRI	≥90 CRI	≥90 CRI



2 280 Display

Apply these factors to 3000 K for lumen output of other CCTs:  $2700 \text{K} \times 0.98 / 4000 \text{K} \times 1.02$ .



Project Ref:	Location Ref:				
Please only complete one of the following code builders					
Non Fire Rated Code Builder					
Fixture Ord	er Code: MX85000-DU 0				
Fixture MX85000-DU	Mix85 Duo Fixed for LED				
Installation (1) TL1 TL2 TL3 TL4 (2) TL5 (2)	Trimless for Full Skim Trimless for Partial Skim ceilings (12-15mm total thickness) Trimless for Solid Ceilings (12-15mm total thickness) Trimless for Partial Skim ceilings (25-28mm total thickness) Trimless for Solid Ceilings (25-28mm total thickness)				
Finish WH02 BK02 RAL* ABR1 ABZ1 PCH1 PNK1 PBR1	White RAL 9010 Black RAL 9005 Custom RAL Colour* Antique Brass Antique Bronze Polished Chrome Polished Nickel Polished Brass				
IP Rating 54 65	IP54 IP65				
Rating 0	No Fire Rating				
Fire Rated C	Code Builder				
Fixture Order Code: MX85000-DU - FR					
Fixture MX85000-DU	Mix85 Duo Fixed for LED				
Installation <sup>(1)</sup> TL1 TL4 <sup>(2)</sup>	Trimless for Full Skim Trimless for Partial Skim ceilings (25-28mm total thickness)				
Finish WH02 BK02 RAL* ABR1 ABZ1 PCH1 PNK1 PBR1	White RAL 9010 Black RAL 9005 Custom RAL Colour* Antique Brass Antique Bronze Polished Chrome Polished Nickel Polished Brass				
IP Rating 54 65	IP54 IP65				
Rating FR <sup>(3)</sup>	Fire Rated				
(1) For any ceiling t	thickness or construction type not shown please contact Lucent				

(2) Adjustment may be limited in thicker ceiling constructions. Refer to installation instructions for details.

 $^{(3)}$  Tested and approved to EN 1363-1:2020 and EN 1365-2:2014 for 60 minutes fire rating.

Issued: 07/25



Project Ref:		Location Ref:	
LED Order	Code: LED51/Q-HO -		
LED LED51/Q-HO	LED50 ONE QUANTUM High Output		
CCT 27 30 40 (4)	90 CRI 2700K 90 CRI 3000K 90 CRI 4000K		
Beam NF MF FL WFL	Narrow Flood Medium Flood Flood Wide Flood		
(4) contact Luce	nt for availability		
Driver Opti	ons:	Emergency	Options:
Protocol S A P D B	Non-Dim Analogue (0-10v) Phase DALI Bluetooth**	Emergency E ED ES	Maintained 3hr Emergency Maintained 3hr DALI Self Test Maintained 3hr Self Test

Issued: 07/25

# lucent

### Installation Kit







TL1 Trimless Kit, full skim TL2 Trimless Kit, partial skim TL3 Trimless Kit, solid ceiling

### Finish selection



Antique Brass



Antique Bronze



Polished Brass



Polished Nickel



Polished Chrome

### Accessories



Honeycomb Louvre



Diffusing Lens



Frosted Lens

Issued: 07/25



Heavy Spread Lens



Linear Spread Lens

Accessories Order Code:
Louvre/Lens

LUS Linear Spread Lens
LLS Linear Spread Lens
LLHS Heavy Spread Lens



#### Technical Details

\*Custom RAL code must be specified. Custom RAL colours can increase prices and lead times

Dimming. Whilst Lucent can offer the majority of its luminaires with various dimming options, it remains the responsibility of the specifier/installer to check and ensure compatibility of any control equipment used. Additional cabling may be required depending on the dimming protocol specified.

\*\*Bluetooth (wireless) is the communication method. The exact dimming protocol must be confirmed to allow the selection of suitable drivers or bluetooth devices.

^ Depth indicated is the minimum recess depth for the luminaire with a remote mounted LED driver. Installing a driver through either the luminaire cut-out or installation kit may require additional recess depth, please refer to the relevant luminaire installation instructions for further details. Data correct at time of publishing

First Fix Requirement. Luminaire comprised of fixture body with ceiling trim and installation kit, which is to be fitted into the ceiling once finished. Ensure correct alignment of the installation kit before final assembly (see luminaire instllation instructions for details)

IP Rating. Tested from underside of the ceiling

Note that the picture of the finishes provided is for illustrative purposes only. The finishes may vary in colour, texture and appearance. Contact Lucent lighting Ltd for more information.

It is the policy of Lucent Lighting to continually review and improve its products and therefore reserve the right to change any details of product or withdraw specifications without prior notice.

Luminaires designed to comply with EN60598 and all other standards.

This specification sheet supersededs all previous versions.

All intellectual property rights pertaining to the product described above and to this document are owned by or licensed to Lucent Lighting Ltd.

We reserve the right to take whatever action is necessary to protect those intellectual property rights.

Please notify Lucent Lighting Ltd of any inaccuracies immediately. E&OE

Issued: 07/25