## lucent®



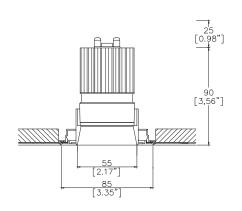
### MixMini Duo Fixed Trimless

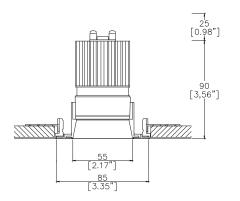
TM65.2 6kgCO2e

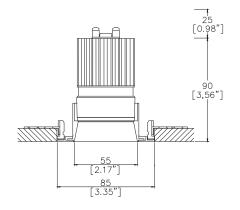
TM66 2.5 CEAM



Ø85mm (3.35") overall trim. Ø55mm (2.17") aperture. Available with standard trim kit or 3 flush trim options, depending on ceiling type and finish. Family of matching products also available.







Mix85 Duo with Trimless Kit TL1 (1) (front fitting, full skim) Cut-out Ø90mm Required depth height + 25mm. Mix85 Duo with Trimless Kit TL2 <sup>(1)</sup> (rear fitting, partial skim) Cut-out Ø90mm Required depth height + 25mm.

Mix85 Duo with Trimless Kit TL3 <sup>(1)</sup> (rear fitting, solid ceiling) Cut-out Ø86mm Required depth height + 25mm.

Issued: 07/25

| LED51/Q-HE | LED51/Q-HE   | LED51/Q-HE   | LED51/Q-HE  |
|------------|--|--|---|
| 3000K      | 3000K  | 3000K  | 3000K   |
| 200mA      | 200mA  | 200mA  | 200mA   |
| 8.0W       | 8.0W   | 8.0W   | 8.0W  |
| NF (17°)   | MF (25°)   | FL(35°)  | WFL (55°)   |
| 1037       | 1094   | 1060   | 979   |
| 7475       | 6317   | 2950   | 1278  |
| 130        | 137  | 133  | 122   |
| 33V        | 33V  | 33V  | 33V   |
| ≥90 CRI    | ≥90 CRI  | ≥90 CRI  | ≥90 CRI   |
|            | 3000K<br>200mA<br>8.0W<br>NF (17°)<br>1037<br>7475<br>130<br>33V | 3000K 3000K<br>200mA 200mA<br>8.0W 8.0W<br>NF (17°) MF (25°)<br>1037 1094<br>7475 6317<br>130 137<br>33V 33V | 3000K       3000K       3000K         200mA       200mA       200mA         8.0W       8.0W       8.0W         NF (17°)       MF (25°)       FL (35°)         1037       1094       1060         7475       6317       2950         130       137       133         33V       33V       33V |

Apply these factors to 3000K for lumen output of other CCTs:  $2700K \times 0.98 / 4000K \times 1.02$ .



| Project Ref:   | Location Ref:  |  |  |  |  |  |
|--|--|--|--|--|--|--|
| Please only complete one of the following code builders                |  |  |  |  |  |  |
| Non Fire Rated Code Builder  |  |  |  |  |  |  |
| Fixture Ord  | er Code: MX85000-DU 0  |  |  |  |  |  |
| Fixture<br>MX85000-DU  | Mix85 Duo Fixed for LED  |  |  |  |  |  |
| Installation (1)<br>TL1<br>TL2<br>TL3<br>TL4 (2)<br>TL5 (2)            | Trimless for Full Skim Trimless for Partial Skim ceilings (12-15mm total thickness) Trimless for Solid Ceilings (12-15mm total thickness) Trimless for Partial Skim ceilings (25-28mm total thickness) Trimless for Solid Ceilings (25-28mm total thickness) |  |  |  |  |  |
| Finish WH02 BK02 RAL* ABR1 ABZ1 PCH1 PNK1 PBR1                         | White RAL 9010 Black RAL 9005 Custom RAL Colour* Antique Brass Antique Bronze Polished Chrome Polished Nickel Polished Brass   |  |  |  |  |  |
| IP Rating<br>54<br>65  | IP54<br>IP65   |  |  |  |  |  |
| Rating 0   | No Fire Rating   |  |  |  |  |  |
| Fire Rated C   | Code Builder   |  |  |  |  |  |
| Fixture Order Code: MX85000-DU FR                                      |  |  |  |  |  |  |
| Fixture<br>MX85000-DU  | Mix85 Duo Fixed for LED  |  |  |  |  |  |
| Installation <sup>(1)</sup><br>TL1<br>TL4 <sup>(2)</sup>               | Trimless for Full Skim Trimless for Partial Skim ceilings (25-28mm total thickness)  |  |  |  |  |  |
| Finish<br>WH02<br>BK02<br>RAL*<br>ABR1<br>ABZ1<br>PCH1<br>PNK1<br>PBR1 | White RAL 9010 Black RAL 9005 Custom RAL Colour* Antique Brass Antique Bronze Polished Chrome Polished Nickel Polished Brass   |  |  |  |  |  |
| IP Rating 54 65  | IP54<br>IP65   |  |  |  |  |  |
| Rating<br>FR <sup>(3)</sup>  | Fire Rated   |  |  |  |  |  |
| (1) For any ceiling t  | thickness or construction type not shown please contact Lucent   |  |  |  |  |  |

(2) Adjustment may be limited in thicker ceiling constructions. Refer to installation instructions for details.

 $^{(3)}$  Tested and approved to EN 1363-1:2020 and EN 1365-2:2014 for 60 minutes fire rating.

Issued: 07/25



| Project Ref:                        |   | Location Ref:              |   |  |  |  |
|-------------------------------------|---|----------------------------|---|--|--|--|
|                                     |   |                            |   |  |  |  |
|                                     |   |                            |   |  |  |  |
| LED Order                           | Code: LED51/Q-HE -  |                            |   |  |  |  |
| LED<br>LED51/Q-HE                   | LED50 ONE QUANTUM High Efficacy                             |                            |   |  |  |  |
| CCT<br>27<br>30<br>40 (4)           | 90 CRI 2700K<br>90 CRI 3000K<br>90 CRI 4000K                |                            |   |  |  |  |
| Beam<br>NF<br>MF<br>FL<br>WFL       | Narrow Flood<br>Medium Flood<br>Flood<br>Wide Flood         |                            |   |  |  |  |
| (4) contact Lucent for availability |   |                            |   |  |  |  |
| Driver Opti                         | ons:  | Emergency                  | Options:  |  |  |  |
| Protocol<br>S<br>A<br>P<br>D<br>B   | Non-Dim<br>Analogue (0-10v)<br>Phase<br>DALI<br>Bluetooth** | Emergency<br>E<br>ED<br>ES | Maintained 3hr Emergency<br>Maintained 3hr DALI Self Test<br>Maintained 3hr Self Test |  |  |  |

Issued: 07/25

# lucent

### Installation Kit







TL1 Trimless Kit, full skim TL2 Trimless Kit, partial skim TL3 Trimless Kit, solid ceiling

### Finish selection



Antique Brass



Antique Bronze



Polished Brass



Polished Nickel



Polished Chrome

### Accessories



Honeycomb Louvre



Diffusing Lens



Frosted Lens

Issued: 07/25



Heavy Spread Lens



Linear Spread Lens

Accessories Order Code:
Louvre/Lens

LUS Linear Spread Lens
LLS Linear Spread Lens
LLHS Heavy Spread Lens



#### Technical Details

\*Custom RAL code must be specified. Custom RAL colours can increase prices and lead times

Dimming. Whilst Lucent can offer the majority of its luminaires with various dimming options, it remains the responsibility of the specifier/installer to check and ensure compatibility of any control equipment used. Additional cabling may be required depending on the dimming protocol specified.

\*\*Bluetooth (wireless) is the communication method. The exact dimming protocol must be confirmed to allow the selection of suitable drivers or bluetooth devices.

^ Depth indicated is the minimum recess depth for the luminaire with a remote mounted LED driver. Installing a driver through either the luminaire cut-out or installation kit may require additional recess depth, please refer to the relevant luminaire installation instructions for further details. Data correct at time of publishing

First Fix Requirement. Luminaire comprised of fixture body with ceiling trim and installation kit, which is to be fitted into the ceiling once finished. Ensure correct alignment of the installation kit before final assembly (see luminaire instllation instructions for details)

IP Rating. Tested from underside of the ceiling

Note that the picture of the finishes provided is for illustrative purposes only. The finishes may vary in colour, texture and appearance. Contact Lucent lighting Ltd for more information.

It is the policy of Lucent Lighting to continually review and improve its products and therefore reserve the right to change any details of product or withdraw specifications without prior notice.

Luminaires designed to comply with EN60598 and all other standards.

This specification sheet supersededs all previous versions.

All intellectual property rights pertaining to the product described above and to this document are owned by or licensed to Lucent Lighting Ltd.

We reserve the right to take whatever action is necessary to protect those intellectual property rights.

Please notify Lucent Lighting Ltd of any inaccuracies immediately. E&OE

Issued: 07/25